

Visiting the WA Museum Boola Bardip







Ngalang Koort Boodja WirnOur Heart, Country, Spirit



Stan Perron WA TreasuresHighlights from the State's Collections



ChangesTransforming Landscapes



Tianqi Lithium Australia ConnectionsOur place in the World



Innovations

Creative Minds, Amazing Inventions



ReflectionsOur People, Our Stories



Origins Land, Water, Sky

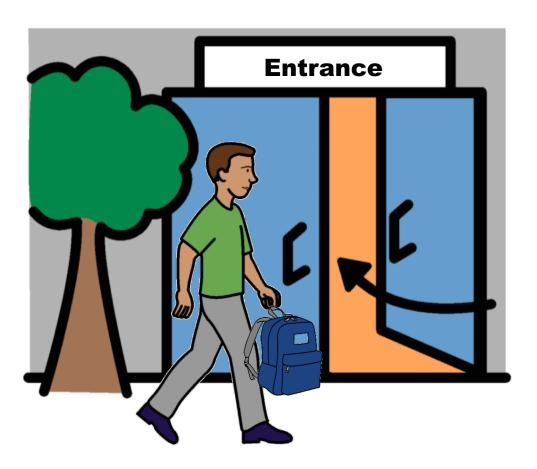


Wild LifeDiscover Nature's Diversity



I am going to the WA Museum Boola Bardip. It's exciting!

The museum is a big place with lots of interesting things to see and learn about.



When I get there I can go in through the main entrance.

This is a good place to start!

Museum Rules





Check the museum signs or ask before touching any of the exhibits





You can take photos without a flash. Please turn your phone / camera flash off





Food is only allowed in the Café. Please do not eat in other areas of the museum





Service Dogs are allowed in the museum





The museum is a No Smoking area



The museum has some rules.

When I'm inside the museum, I will try my best to follow the rules.

When I follow the rules, I will be helping to protect all the special objects in the museum.

This is a good thing!



There will be other people at the museum too.

Some will be visitors like me, and some will be people who work there.

The people who work at the museum wear a uniform and have a badge.



The museum is for everyone to enjoy.

I will try to be considerate of the other people at the museum.

I can do this by using a quiet voice inside, walking calmly and waiting my turn.

I will try to stay close to my group, or the person I came with. This will help to keep me safe!



I might need a ticket for some parts of the museum.

If I need to buy a ticket, I might have to wait in line first. That's okay!

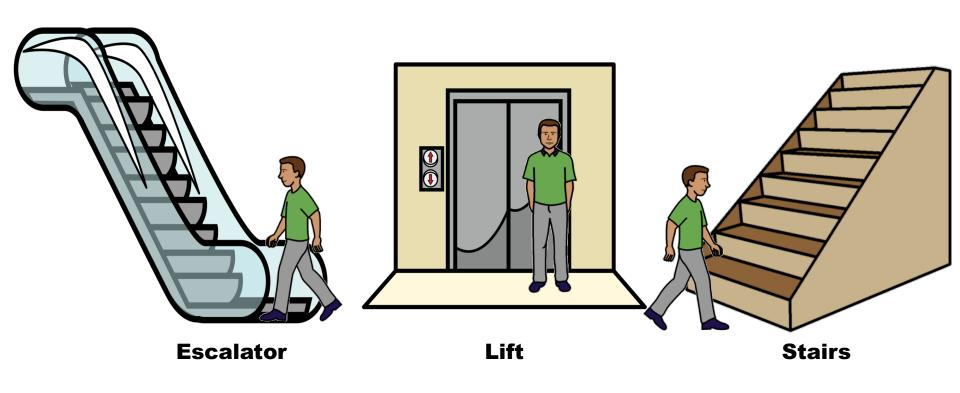
I will try my best to stay in line and stand quietly while I wait.



I can ask for a map of the museum at the front counter.

The map will show me where things are.


There will also be signs in the museum to help me find my way to the different places.



There is a **VERY BIG** escalator to help people move easily between the levels.

I can use the escalator to get to other parts of the museum.

There are lifts and stairs to get to some parts of the museum too.

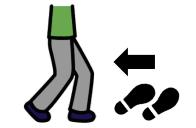


In some galleries visitors are only allowed to look.

Some galleries might have activities where I can look **and** touch.

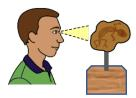
If I'm not sure, I will **ask a staff member** if it is okay to touch the objects.

If I am only allowed to look:



✓ I can walk up to the object and stop 2 steps away from it

✓ I will use my eyes, but not my hands, to look at all the parts of the object



✓ While I am looking at the object, I can fold my hands in front of me,
cross my arms, put my hands in my pockets, keep them at my sides or put
them behind my back.

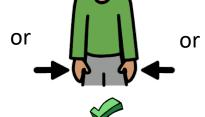
or





or





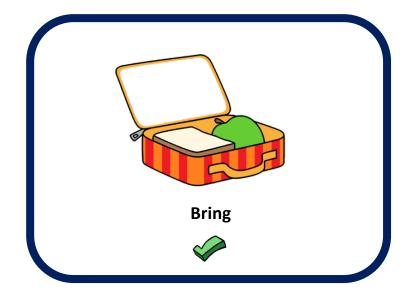




There are **toilets** on every level of the museum too.

Toilets are marked on the map and there are signs in the museum to show me where they are.







The museum has a Café.


This is **the only place** inside the Museum where I can eat food.

I can bring my own food, or I can buy food at the Café.




The museum also has a Gift Shop.

The objects in the gift shop are for Museum visitors to **buy**.



If I need a break, there are quiet places **inside** the museum where I can go to relax.

There are also places **outside** the museum where I can go if I need to move my body or get some fresh air.




If I get lost or separated from my group, I will try to stay calm.

I can ask a person who works at the museum for help.



Before leaving the museum, I will make sure I have all my stuff.



I will learn about lots of interesting things when I visit the WA Museum Boola Bardip!



Cover Photo: Michael Haluwana – Aeroture.

Boardmaker

This resource was created using Boardmaker Symbols.



